

# Gemini 88 Plus

**Dual Rate Syringe Pump** 



Large touch screen display allows quick and easy setup

Two separate syringe pumps in one instrument

Compatible with a wide variety of syringes

TTL, USB & RS-232 compatible

Continuous fluid delivery

High or low pressure

www.kdscientific.com

### Gemini 88 Plus Dual Rate Syringe Pump

KD Scientific offers the **NEW** Gemini 88 Plus Dual Rate Syringe Pump. This unique pump is really two pumps in one, by providing two independent pumping channels linked through hardware and software.

The dual rate syringe pump can infuse simultaneously at different rates, or infuse with one syringe and withdraw with the other. When combined with a valve box, it provides the continuous delivery of a peristaltic or piston pump with the accuracy, absence of pulsation and low flow rates of a syringe pump. This functionality allows continuous infusion or withdrawal, 24 hours a day, 365 days a year with the accuracy and low flow of every KD Scientific syringe pump.



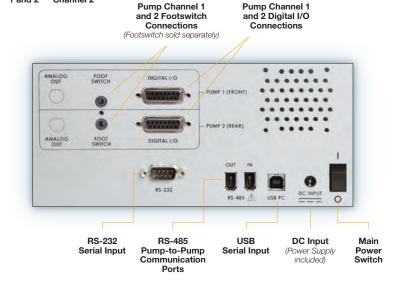
#### **Mode Status** Syringe Size/Type, Dispense Time and Volume, Current Graphical Syringe Status Condition Flow Rates and Force Settings Channel 2 Independent Run 03/18/2017 3:02:51 PM nf/WD (Cycle) Int/WD milton 1000 50 ml KDS Glass SYRINGE Real-Time 10.76 séc 00:03:30 Graphical TIME LEFT 16:38:15 Syringe Status No Target TARGET Channel 1 Infusing Stopped 18.86 ml INFUSED VOL 2.262 ul Run/Stop l: 1 ul/min W: 2 ml/mir Channel 1 1 µl/min FORCE 50% Reset Counters Channel 1 Return to Condition Selection Run/Stop Run/Stop Screen System Screen Fast Forward/ Reset Settings Counters Channel 2 Lock/ Fast Reverse Channels

#### **Graphical User Interface**

The intuitive Gemini 88 Plus graphical user interface controlled with a large 7" LCD color touchscreen display allows quick and easy setup. The display run screen presents the user with all key dispensing parameters in real time. Syringe tables containing all major syringe manufacturers allow simple selection of any compatible syringe size. Audible Alarms, Adjustable Force and Screen Lock are all features that are available with a touch of the screen.

#### Connectivity & Communication

The Gemini 88 Plus comes standard with USB and RS-232 for PC communication and RS-485 for pump-to-pump communication. An entire suite of ASCII commands is available to control the pump remotely with a PC. The pump contains a footswitch input and digital input/output for each independent pumping channel.



## Features, Benefits & Applications

The Gemini 88 Plus Dual Rate Syringe Pump opens up whole new pumping possibilities.

Three operating conditions named Independent, Reciprocating and Twin are available as standard features to satisfy various applications in life science and industrial settings.

- Continuous injection for long-term toxicology testing
- The injection of dyes, perfumes and flavoring in industrial applications
- Applications with liquids or viscous materials in micro-manufacturing
- Continuous injections of reactants into reactor vessels
- Simultaneous samplings from two sites

Various applications can benefit from the three operating conditions. All three conditions come with the Gemini 88 Plus. No additional upgrades are required.

KD Scientific syringe pumps are for laboratory use only. They have not been approved by the FDA for human clinical use.

#### **Specifications**

| Туре                    | Microprocessor dual rate infuse/<br>withdraw continuous syringe pump   |  |
|-------------------------|--|--|
| Accuracy                | ±0.25%   |  |
| Syringe:                |  |  |
| Туре                    | Glass, plastic and stainless steel   |  |
| Size Minimum            | 0.5 µl (0.103 mm minimum inner diameter)   |  |
| Size Maximum            | 60 ml (32.573 mm maximum inner diameter)*  |  |
| Flow Rate:              |  |  |
| Minimum                 | 1.02 pl/min (0.5 µl syringe,<br>0.103 mm inner diameter)   |  |
| Maximum                 | 106 ml/min (60 ml syringe,<br>32.573 mm diameter)  |  |
| Display                 | 7-in color display with touchscreen  |  |
| Connectors:             |  |  |
| USB                     | Туре В   |  |
| RS-232                  | 9-pin D-sub connector  |  |
| RS-485                  | IEEE-1394, 6 pos for pump-pump communication   |  |
| TTL<br>Input/Output     | Two 15-pin D-sub connectors, one for each pump mechanism   |  |
| Footswitch              | Two phono plug inputs, one for each pump mechanism   |  |
| Average<br>Linear Force | 70 lb (31.75 kg) at 100% force setting up to a flow rate of 90 ml/min using up to a 60 ml syringe with a 32.573 mm inner diameter. 50 lb (22.6 kg) at 100% force setting for flow rates 90 ml/min to 106 ml/min using the same size syringe. |  |

| Power Supply                 | Input 100-240 VAC, 50-60 Hz,<br>Output 30 V 1.66 A 50 Watts |
|------------------------------|---|
| Weight                       | 21 lb (9.09 kg)   |
| Dimensions<br>(L x D x H)    | 11 x 15 x 8 in (28 x 39 x 21 cm)                            |
| Classification               | Class I   |
| Pollution                    | Degree 1  |
| Installation                 | Category II   |
| Regulatory<br>Certifications | CE, ETL (UL & CSA), CB Scheme,<br>EU RoHS, WEEE             |

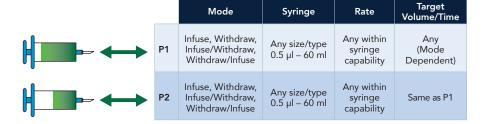
\*Note: Some larger syringes may be compatible with the Gemini 88 Plus. Please contact Technical Support for more information.

#### **Ordering Information**

| Order #     | Product   |
|-------------|---|
| 78-8088     | Gemini 88 Plus Dual Rate Syringe Pump                 |
| Accessories |   |
| 78-0225     | Footswitch (with Phono Plug)                          |
| 78-8304     | RS-485 Cable for Pump-to-Pump<br>Communication, 0.5 m |
| 78-8305     | RS-485 Cable for Pump-to-Pump<br>Communication, 2.0 m |
| 78-8306     | USB Cable for PC to Pump<br>Communication, 2.0 m      |
| 78-8307     | USB Cable for PC to Pump<br>Communication, 5.0 m      |
| 78-8308     | RS-232 Cable for PC to Pump<br>Communication, 2.0 m   |

#### **Independent Condition**

Independent Condition allows the Gemini 88 Plus to operate as two separate syringe pumps named P1 and P2. Each syringe will operate independently with different syringe types, sizes, force, or target (volume or time, mode dependent).



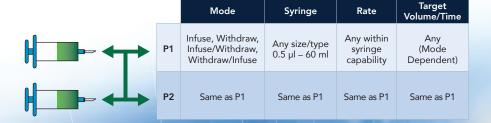
#### **Reciprocating Condition**

In Reciprocating Condition, both syringe channels move in opposite directions at the same rate using the same syringe size and type. When combined with a valve box, the Reciprocating Condition can provide the continuous fluidic delivery of a peristaltic pump with the accurate, pulseless, low flow rates provided by a syringe pump.



#### **Twin Condition**

Twin Condition allows both syringes to operate in the same mode using the exact same syringe type, syringe size, force, target (volume or time) and flow rate settings. The pump also allows the user to combine both flows for higher speed and volume infusion applications.



### Worldwide Sales & Support



KD Scientific is recognized worldwide for their technical expertise and high performance products with unmatched reliability.

KD Scientific is committed to delivering the highest level of customer satisfaction, as well as technical support for all their products.

- Worldwide coverage to meet your individual needs
- Factory-trained distribution channels to help you solve your application problems
  - Largest selection of products to meet your demanding applications



84 October Hill Road Holliston, Massachusetts 01746, USA

phone: 508.429.6809 • fax: 508.893.0160 e-mail: info@kdscientific.com www.kdscientific.com